

## **URBAN & SUBURBAN SHARE Above-list prices**

**Days on market** Annual home value growth rates

{ Zillow's 2020 Urban-Suburban Market Report }

**HOME VALUES DROP IN EXPENSIVE MARKETS** 

SAN FRANCISCO



MANHATTAN { July Report, Miller Samuel and Douglas Elliman } MORE SPACE,

LESS MORTGAGE

\$4M - \$10Mco-ops down

**BUYERS SHOPPING** Sacramento

**Austin Phoenix Atlanta** Raleigh-Durham { July Report, Miller Samuel and Douglas Elliman }

## NAR-rated top 20 work-from-home cities **AMERICA GOES REMOTE** { NAR Work From Home Score }

**FACTORS FUELING SELLERS MARKET** 

quadrupled to almost

Remote workers in the U.S.

of the workforce

Rates hit a new low

{ MIT Research Survey }

INTEREST RATES DRIVING BUYERS

**TECH CONNECTING COMMUNITIES** 

Southern states comprise more than half of



2020 low point with avg.

{ Freddie Mac }

30-year fixed down to

FOR **SALE** 

in 2020

**HOUSING INVENTORY REMAINS TIGHT Total housing inventory down** 

Shortage rising by about

{ Tim Lucas, The Mortgage Reports }

{ NAR's Existing Home Sales Report}

**MOST UNDERSUPPLIED STATES** 

## **AVERAGE STAY IN HOME**

{ Sam Khater, Chief Economist, Freddie Mac }



**OREGON** 



years

prior to mid 2000s

YoY in May 2020

**COLORADO** 



**FLORIDA** 

**NEW CONSTRUCTION VIEWS** 

years around 2008 since 2008

February 2020

young adults has moved

or knows someone who

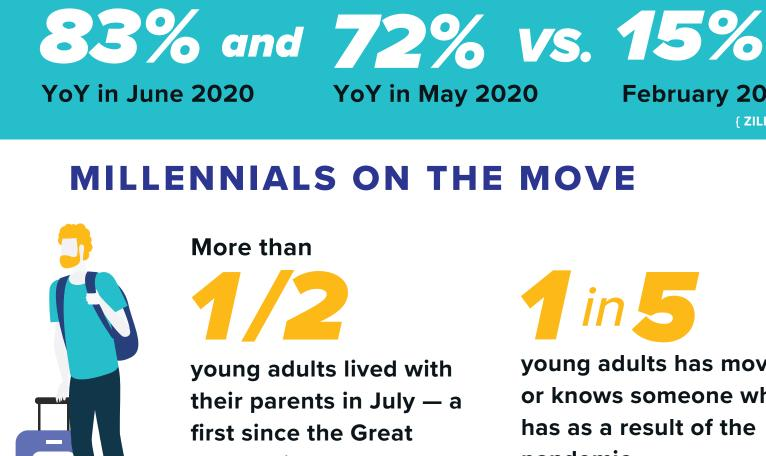
has as a result of the

{ ZILLOW }

{ NAR }

**CALIFORNIA** 





**Depression** { Pew Research Center }

{ Apartment List Survey }

of the nation's renters are more likely to move in 2020 due to

{ Pew Research Center }

pandemic

Denver

CITIES ON THE

WASHINGTON, D.C >>> RICHMOND, VA

NY AND D.C >>> PHILADELPHIA

## the pandemic { Apartment List Survey } **ACROSS THE U.S. 50 LARGEST METROS** Relative inbound moves dropped Outbound traffic stayed the same YoY

**Nashville** Raleigh

CASE BY CASE BY REGION WEST **INBOUND** Idaho, Arizona

**OUTBOUND** New York, New Jersey SOUTH

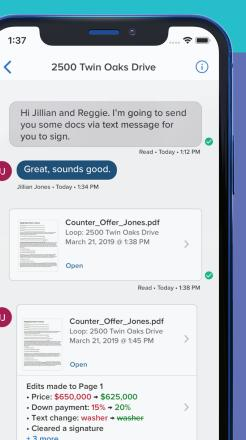
NORTHEAST

agent respondents felt "somewhat prepared" to weather a second COVID wave { NAR's 2020 Market Recovery Study }

39% of 2,302

dot loop

**Edit Share Documents Submit for Review** Mobile Doc Scanner



**Austin** 

**INBOUND** Tennessee, Texas, Florida, **South Carolina** 

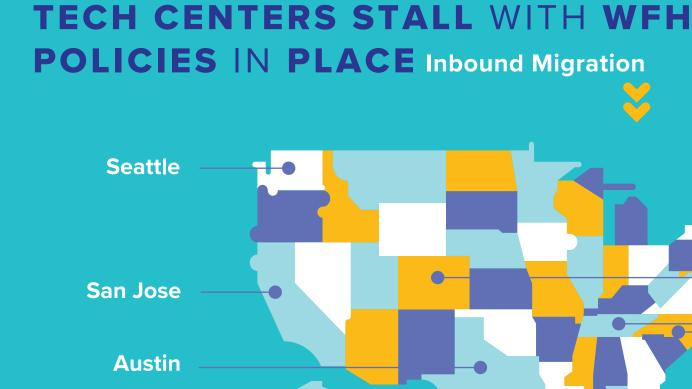
{ Apartment List Survey }

**AMERICA'S METROS:** PERIPHERY PICK UP SPEED SAN FRANCISCO >>> SACRAMENTO LOS ANGELES >>> RIVERSIDE

> { Apartment List Survey } PREPARED FOR THE FUTURE?

eSign

**Text Messenger** 



+ OUTBOUND California

TRANSACT WITH **DOTLOOP MOBILE**